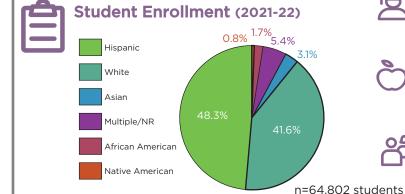
EDUCATION REPORT CARD

SNAPSHOT



鸟 19.1%

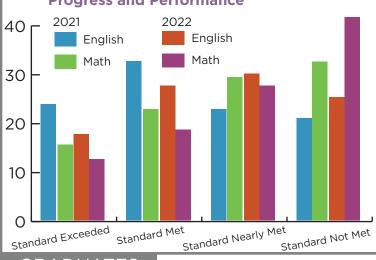
of students are **English Learners** (2021-22)

40.8% of students eligible for free and reduced price meals (2021-22)

19.4 to 1 student to teacher ratio (2017-2018)

INDICATORS

California Assessment of Student Progress and Performance



CAASPP Results (2020-21)% Met/Exceeded Standard County State English Language Arts/Literacy 56.3% 51.1% Mathematics 38.3% 39.7% (2021-22)English Language Arts/Literacy 44.9% 47.1% **Mathematics** 31% 33.4%

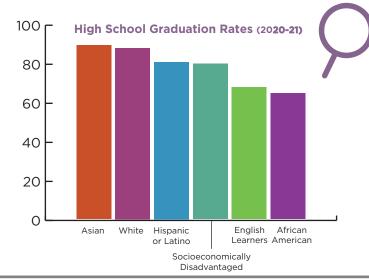
Absenteeism of public school students were deemed chronically absent (2020-21)

Early Childhood Education

of Sonoma County children enter kindergarten unprepared (2021-2022)

GRADUATES

The **ethnicity gap** of high school graduation rates between White and Hispanic or Latino students is 7% in 2020-21 with the gap between White and African American students increasing from 18% in 2019-20 to 23% in 2020-21.



65.2% College-going rate for Sonoma County high school students (2017-18)

Sonoma County high school 36.8% graduates attended Santa Rosa Junior College (2020-21)

of high school graduates complete **33.4%** a-g requirements and are eligible to attend a UC/CSU institution (2020-21)

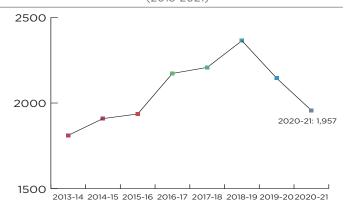
13.6% of graduates enrolled in California State Universities (CSU) (2017-18)

of graduates enrolled in **University** 7.2% of California (UC) institutions (2017-18)

10.1% of student (2020-21) of students are cohort dropouts

COLLEGE

Sonoma State Bachelor's Degrees Conferred (2013-2021)





2,341 Associate's Degrees conferred at Santa Rosa Junior College (2020-21)



2,088 certificates awarded at SRJC in 2020-21 school year, a **6% decrease-** from the 2019-20 school year



Educational attainment for Associate's, Bachelor's, and Graduate/
Professional degrees is higher in
Sonoma County than the state and national levels (2021)

SKILLS GAP

Sonoma County is expected to see a **1.6%** increase in job growth between **2022** and **2027**. To ensure a timely and efficient transition into the workplace, graduates should be equipped with the relevant skills and further efforts should be taken to strengthen the pipeline of local talent.

Occupations with Greatest Projected Growth by employment from 2022-2027 (2-Digit SOC):

Healthcare and Support Occupations (11%)

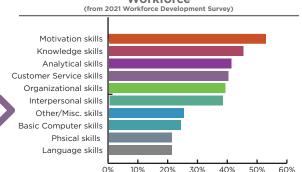
Construction and Extraction Services (4%)

Building and Grounds Maintenence (5%)

Transportation and Material Moving (3%)

Healthcare Practitioners (4%)

Responses for Specific Skills Lacking in the Workforce



Of the 10 occupations employing the most people from 2022-2027:

\$28.97

Median hourly earnings

22/0

Require a Bachelor's Degree

79%

Require no work experience

40:60 F

40:60 Female to Male Ratio

GOALS



Address the **digital divide** in the education sector by building infrastructure to give historically **underserved communities** access to **high speed internet**



Continue to expand access to **affordable education**



Continue to **provide and share data** on education trends in Sonoma County



Continued encouragement of **multilingual** learning



Enhance support systems for Black, Indigenous, & People of Color (BIPOC) and socioeconomically disadvantaged students



Continue facilitating strong connections between Sonoma County employers and educators

Sources:

California Department of Education, *Data Quest*Education Data Partnership (ED-Data)
Sonoma County Office of Education, *Education Facts (2019-20)*Economic Modeling, LLC (Lightcast)
ArcGIS Business Analyst Online (Esri BAO)

2021 Sonoma County Workforce Development Report

California Assessment of Student Performance and Progress, Sonoma County Results Sonoma State University, Primary Degree Dashboard Santa Rosa Junior College, FactBook

Sonoma County Human Services Department, READY: 2021-22 Sonoma County School Readiness Report









